THE MOST BELIEVABLE ARCHITECTURAL STONE VENEER IN THE WORLD. ELDORADO

Nationwide and Regional Profiles





CONTENTS

NATIONWIDE PROFILES

Cypress Ridge™	05
Bluffstone™	05
Mountain Ledge	06
Mountain Ledge Panels	06
Fieldledge*	09
Hillstone®	09
Rustic Ledge®	10
Stacked Stone	10
RoughCut™	13
Limestone	13
Ashlar	14
River Rock	14
Top Rock	15
Shadow Rock	15
Country Rubble™	16
Cliffstone®	16
Eldorado Brick [®]	18
Accents	21
EASTERN PROFILES	
Mountain Ledge	31
CoastalReef™	31
Country Rubble™	32
Limestone	32
Castle Stone	32
Shadow Rock	32
Granite	35
Ledge Quartz™	35
Weather Edge™	35
Bluffstone™	35
River Rock	35

WESTERN PROFILES

Coastal Ledge™	37
Coarsed Stone™	37
CoastalReef™	37
Rustic Ledge [®]	37
Quarrystone*	37
Stacked Stone	38
Cobblestone	38
Limestone	38
Mountain Ledge	38
Sandstone	40
River Rock	40
Country Rubble™	40
Weather Edge™	40
Creek Cobble®	41
Eldorado Adobe [®]	42

NORTHWESTERN PROFILES

Broken Top	45
Mountain Ledge Panels	45
River Rock	45
Weather Edge™	45
Quartz	45
Monarch	46
Shadow Rock	46
Stacked Stone	46
Cobblestone	46
Limestone	46
Vintage Manor™	46

For profile sizing index refer to page 47. For any additional information on color, shape and textures visit: www.eldoradostone.com.

Nationwide Profiles and Accents manufactured throughout the continental United States are available through our certified network of Dealers and Distributors. We also offer a variety of Regional Profiles manufactured in your specific region. They are indigenous stones developed for local architectural styles and color palettes. See page 28 for more details.

WWW.ELDORADOSTONE.COM 800.925.1491



LEAVE NO STONE UNTURNED

For more than 35 years, Eldorado Stone[®] has been refining the art of architectural stone veneer. Today, Eldorado Stone is recognized for creating stone veneer that is truly believable. Rich in texture, full of character and true to nature's amazing palette. In a word: authentic. It's no wonder that Eldorado Stone is specified by discriminating architects, builders, designers and masons throughout the world.

Though this is a comprehensive product catalog, it simply can't tell the entire story. To fully appreciate Eldorado Stone, you've got to see it to believe it. Start by visiting www.eldoradostone.com to view inspirational installations of unique products and projects. Then, visit your local Eldorado Stone distributor. You'll find a wide array of stone samples where reps are available to answer questions and recommend local masons skilled in the art of installing Eldorado Stone. They may even be able to direct you to some Eldorado installations where the world's most believable architectural stone veneer can be seen firsthand.

In short, we encourage you to leave no stone unturned. The more you know about Eldorado Stone the more convinced you'll be that it is worthy of your next project. Eldorado Stone. The Most Believable Architectural Stone Veneer in the World.™



LOOKING FOR INSPIRATION?

See how some of the most talented architects and designers nationwide have combined shape, texture, color, volume and light to create unique and memorable spaces with stone.

To find out how you can obtain *The Allure of Permanence*, an exquisite 160 page full-color hardbound book, visit www.eldoradostone.com or call 800.925.1491.

The Allure of Permanence



Orchard Cypress Ridge with an overgrout technique

NATIONWIDE PROFILES

Every piece of Eldorado Stone[®] is cast from a special mold of an actual natural stone, selected for its exceptional shape, texture and character. Each stone is hand-finished by highly trained Eldorado Stone artisans using a variety of natural mineral oxides which infuse each stone with rich, authentic tones. The distinctive, one of a kind process is Eldorado's alone, and it's also what guarantees The Most Believable Architectural Stone Veneer in the World.[™]

Some stone profiles transcend geography. These are the stones that are as popular in Massachusetts as they are in Oregon, as desirable in Virginia as they are in Wyoming. These are the stones that comprise the Nationwide profiles of Eldorado Stone.

So, whether you're remodeling a farmhouse in Pennsylvania, building a lodge in Colorado, restoring a ranch in Arizona or renovating a coastal home in California, there's a Nationwide profile — or combination of Nationwide profiles — for the job.

$\overline{Cypress Ridg}e^{\mathsf{M}}$



ORCHARD Cypress Ridge



SUMMERHOUSE Cypress Ridge



COUNTRYSIDE Cypress Ridge

$B \texttt{LUFFSTONE}^{^{\scriptscriptstyle \mathsf{M}}}$



LA PLATA Bluffstone



MINERET Bluffstone



PRESCOTT Bluffstone



BODEGA Bluffstone



COOS BAY Bluffstone



MOUNTAIN LEDGE



DURANGO Mountain Ledge



BITTEROOT Mountain Ledge



SHASTA Mountain Ledge



MESA VERDE Mountain Ledge



SIERRA Mountain Ledge



YUKON Mountain Ledge

MOUNTAIN LEDGE PANELS



SILVERTON Mountain Ledge Panels



RUSSET Mountain Ledge Panels



PIONEER Mountain Ledge Panels

SIMPLIFYING LARGE-SCALE INSTALLATION

Mountain Ledge Panels are shaped like Mountain Ledge stones (above) but they are precast as a panel system to facilitate ease of installation where larger stones are needed for a greater expanse or height. The simplicity of this panel system retains the appearance of Mountain Ledge's precision hand-laid dry-stack set.



Mountain Ledge Panel detail

06 |



Durango Mountain Ledge with a dry-stack grout technique





Veneto Fieldledge with an overgrout technique



Molano Hillstone with an overgrout technique

Fieldledge



VENETO Fieldledge





MESETA Fieldledge

UMBRIA Fieldledge



ANDANTE Fieldledge



PADOVA Fieldledge

HILLSTONE®



LUCERA Hillstone



VERONA Hillstone



BERGAMO Hillstone



MOLANO Hillstone



RUSTIC LEDGE®



CASCADE Rustic Ledge



SAWTOOTH Rustic Ledge



SEQUOIA Rustic Ledge



SARATOGA Rustic Ledge



SADDLEBACK Rustic Ledge



CLEARWATER Rustic Ledge

STACKED STONE



NANTUCKET Stacked Stone



ALDERWOOD Stacked Stone



PAGOSA SPRINGS Stacked Stone



CASTAWAY Stacked Stone



SANTA FE Stacked Stone



CHAPEL HILL Stacked Stone


10 |



Sequoia Rustic Ledge with a dry-stack grout technique



 $\label{eq:linear} Alderwood\ Stacked\ Stone\ with\ a\ dry\-stack\ grout\ technique$



Vineyard Trail RoughCut with a standard grout technique



Shilo Limestone with an overgrout technique

$RoughCut^{\text{\tiny M}}$



WHEATFIELD RoughCut



AUTUMN LEAF RoughCut



VINEYARD TRAIL RoughCut



Wheatfield RoughCut with an overgrout technique

THE IMPACT OF GROUT

Grout techniques can dramatically alter the look of any particular stone profile. Compared to the dry-stack technique above, the Wheatfield RoughCut profile at left is shown with an overgrout technique. For more information visit "The Impact of Grout" installation section at: www.eldoradostone.com.

LIMESTONE



YORK Limestone



SAVANNAH Limestone



CASTILLO Limestone



SHILO Limestone



SAN MARINO Limestone



ASHLAR



SANTA BARBARA Ashlar



BEDFORD Ashlar



FAIRMONT Ashlar

PERFECT FOR COMMERCIAL APPLICATIONS

Eldorado's Ashlar profile is a more formal, rectangular-shaped stone that works well on larger surface areas. Its pattern and dimensions, both in height and length make for easier installation.

RIVER ROCK



COLORADO River Rock



RIO GRANDE River Rock



RAINIER River Rock



SAGINAW River Rock



YAKIMA River Rock

14

Top Rock



LA QUINTA Top Rock



MONTANA Top Rock



DAKOTA Top Rock



BUCKHORN Top Rock

Shadow Rock



SOMERSET Shadow Rock



SHENANDOAH Shadow Rock



BRONZE Shadow Rock



CHESAPEAKE Shadow Rock



TETON Shadow Rock

Country Rubble^m



CAPRI Country Rubble



BELLA Country Rubble



POLERMO Country Rubble



COGNAC Country Rubble

Cliffstone



LANTANA Cliffstone



MANZANITA Cliffstone



MESQUITE Cliffstone



CAMBRIA Cliffstone



PONDEROSA Cliffstone



MONTECITO Cliffstone

16 |



Manzanita Cliffstone with a dry-stack grout technique





ELDORADO BRICK®

All the romance. All the warmth. All the authenticity and all the dramatic potential of brick. And more. Molded from centuries-old European dwellings, every Eldorado Brick[®] has the distinct earthen texture and Old-World character that captures the eye and warms the heart. Each individual brick has irregularly-sized dimensions and subtle color blends that complement the overall visual appeal.

Standard brick looks somewhat commonplace in its conformity. But, Eldorado Brick is a chunk of history. Available in four distinctive profiles and fourteen color palettes, Eldorado Brick provides endless opportunities for creative, innovative installation expressions.

Bracciano RomaBrick with an overgrout technique

VIABRICK®



CORTONA ViaBrick



CANTERBURY ViaBrick



DELSOL ViaBrick

MODENABRICK[®]



CASSIS ModenaBrick



PORTOFINO ModenaBrick



PANZANO ModenaBrick

18

TUNDRABRICK®



ROSEWOOD TundraBrick





RIVERBED TundraBrick

BEACHWALK TundraBrick



STONEMILL TundraBrick

ROMABRICK®



BRACCIANO RomaBrick



ARABELLA RomaBrick



CASTELLO RomaBrick



BROLIO RomaBrick

DIMENSIONS & TEXTURES UNLIKE CONVENTIONAL BRICK

RomaBrick has a wider proportioned, slightly thicker form. TundraBrick is a classically-shaped profile with slightly squared edges that are chiseled and worn. ViaBrick is proportioned similar to RomaBrick, but smaller in form and ModenaBrick, conventionally sized, has soft corners and round, beveled edges.





 $Bracciano \ RomaBrick \ with \ an \ overgrout \ technique$

20



ELDORADO BRICK[®] ACCENTS

A full complement of architectural accents — crowns, moldings, caps, half rounds and trim — are manufactured with the same array of colors (fourteen individual palettes) as Eldorado's brick profiles. Each Eldorado Brick Accent works perfectly with each Eldorado Brick profile.

The unique color blends of all the Eldorado Brick Accents can also complement a variety of Eldorado Stone profiles.

A column of Cortona ViaBrick and a wall of Lucera Hillstone, both with an overgrout technique. Installed with Cortona column and wall cap accents.















ELDORADO STONE[®] ACCENTS

Eldorado Stone[®] Accents are the perfect complement to architectural stone veneers. The finished detail of Eldorado Accents capture the essence of masonry craftsmanship. Every piece is custom made; molded to replicate sculptural detail and efficiently produced as modular pieces that can be easily installed as lightweight adhered veneers.

Eldorado Stone Accents fit right, look good and cost less. They are available in a selection of colors.

LEFT: Santa Barbara Coarsed Stone with Buckskin Ashlar Wall Cap. BELOW: Available Eldorado Stone Accent colors.

Taupe	Earth	Smoke	Buckskin
- The sel	The second	- Arter	
A Marine	and the second second	「「「	空かりの




LINTEL

Available in 24", 30", 36" and 42" lengths




All lintels are approximately 6" in height and 2.75" thick



WINDOW SURROUND

Approximately 1" to 1.75" thick





CORNER QUOINS

Approximately 1.5" to 3" thick

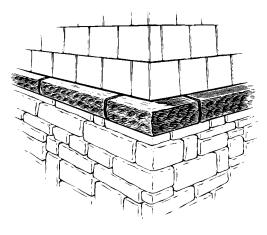




12 x 16 x 12







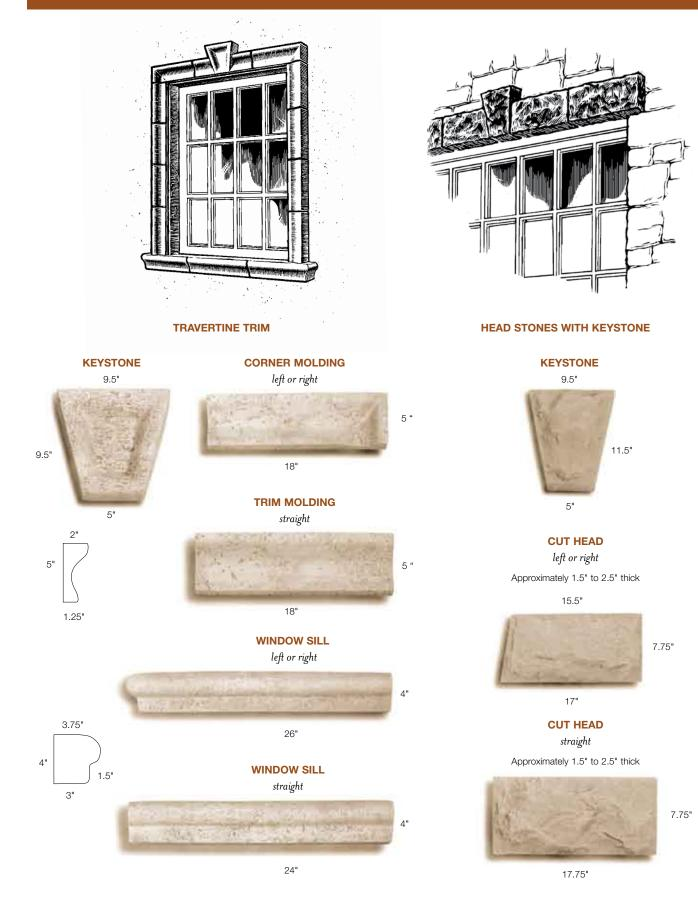
WAINSCOT SILL
















WINDOW QUOINS

Approximately 1.25" to 2.5" thick

18 X 9.5 X 4




12 X 9.5 X 4



6 X 9.5 X 4




4"



ARCHSTONES & TRIM STONES

ARCHSTONE KEYSTONE

Approximately 1.5" to 2" thick






TRIM STONES

Approximately 2" thick





NATIONWIDE | 25




RIVER ROCK FIREPLACE SURROUND & HEARTHSTONES



River Rock Hearthstones, Keystones and Surrounds match either Colorado, Rio Grande, Saginaw, Yakima or Rainier River Rock profiles. Keystone sold separately from surround. Hearth stones cover 10 square feet. Surrounds cover 10 linear feet.





LIGHTBOX

ELECTRICAL BOXES







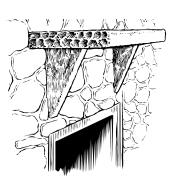
10"

8"

8"

6"

8"

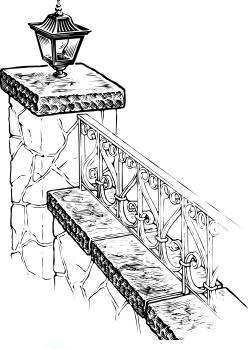


8"



Mantles are available in two sizes: 8" x 48" x 2" or 12" x 48" x 2"

ELDORADO STONE[®] ACCENTS





TEXTURED COLUMN CAPS

18" x 18" x 2.5" 22" x 22" x 2.5" 26" x 2.5" Cap peak approximately 5.5" *Available with or without hole*



FLAGSTONE WALL & COLUMN CAP

6" x 37" wall cap 9" x 37" wall cap 12" x 37" wall cap 24" x 24" column cap 24" x 30" column cap

Wall caps approximately 2.25" thick. Column caps approximately 2.5" thick



PEAKED WALL CAP

12" x 20" (2.375" sides with a 3.5" peak) 16" x 20" (2" sides with a 3.5" peak)



RUSTIC WALL CAPS

18" x 24" 24" x 24" 30" x 24" Approximately 5.75" to 7" thick



ASHLAR WALL CAP

12" x 16", 12"x 17" and 12" x 20" Approximately 5.75" to 6.5" thick



RESPECTING REGIONAL DISTINCTIONS

WA

ID

WY

* ~ *

OR

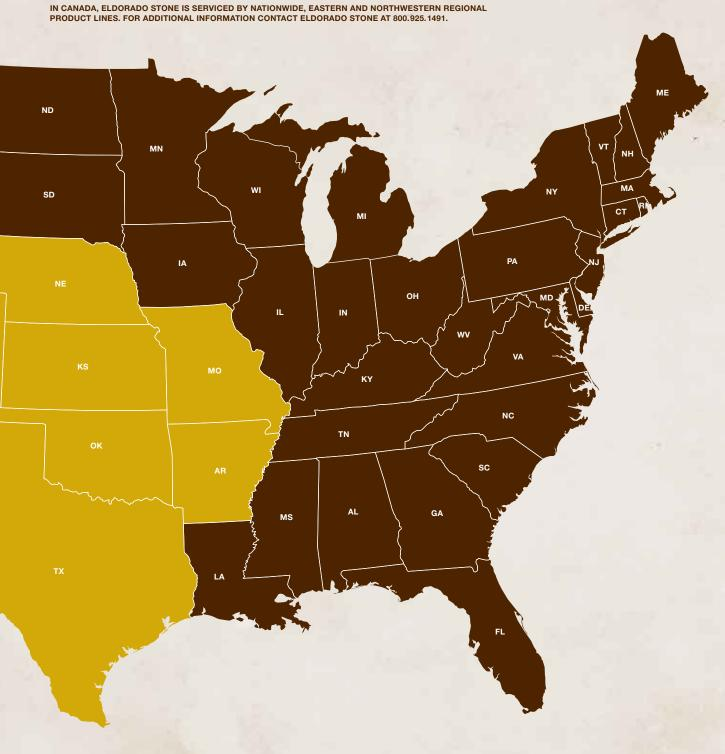
AK

-

Out of profound respect for regional building materials and styles, Eldorado Stone has developed and refined its Regional Profiles. Eldorado's Regional Profiles include shapes and colors from three of the most influential regions of the country: the East, the West, and the Northwest.

The stones in our Regional Profiles are the product of countless stone-gathering trips into the fields, meadows, mountains, canyons, and riverbanks that grace different parts of our country. They are also the result of careful study of great American stone architecture – from the classic stone houses of Pennsylvania and the adobe ranch houses of New Mexico, to ledgestone homes of Colorado.

Now, Eldorado Stone invites you to explore our Regional Profiles. As you do, please keep this in mind: Eldorado Stone veneer isn't limited to façades. Increasingly, it's installed inside the home. Innovative designers know that kitchens, family rooms, master suites and bathrooms can all benefit from a handsome Eldorado installation. Eldorado Stone is also having a dramatic impact on patios, garden walls and outdoor fireplaces. And, in restaurants, hotels and many other commercial applications too. The potential design applications for Eldorado Stone are limited only by the imagination.



Nationwide Profiles and Accents manufactured throughout the continental United States are available through our certified network of Dealers and Distributors. We also offer a variety of Regional Profiles manufactured in your specific region. They are indigenous stones developed for local architectural styles and color palettes.

For more information please contact Eldorado Stone toll free at 800.925.1491 or visit www.eldoradostone.com.

NATION WIDE EASTERN REGION WESTERN REGION NORTH WESTERN



Charleston Mountain Ledge with a dry-stack grout technique

EASTERN PROFILES

Dating back to colonial times, the Eastern region of the United States has a rich tradition of building with stone. The Mid-Atlantic states in particular, including New York, New Jersey, Delaware, Maryland, and Pennsylvania, were blessed with plentiful and easily accessible stone — from the ashlar-shaped stone types of New York to the randomness of Pennsylvania rubble. The stone architecture of the region also benefited from the skilled stone workers who immigrated here, particularly from Scotland, Germany, Italy, and the Scandinavian countries.

Eastern region architectural styles were often built with an abundance of stone. From the early 17th and 18th century Georgian, Colonial and Federal styles symmetrically ordered and gracefully detailed, to simplified farmhouses, stone types selected for specific styles remain esteemed depictions for that particular architectural statement.

Eldorado's Eastern Profiles – Mountain Ledge, Country Rubble, Limestone, Castle Stone, among others – respects the shapes, textures and color palettes of the stone types found in the region.

MOUNTAIN LEDGE



LEXINGTON Mountain Ledge




ASHEVILLE Mountain Ledge



CHESTNUT RIDGE Mountain Ledge



CHARLESTON Mountain Ledge



TIMBERWOOD Mountain Ledge



WALNUT RIDGE Mountain Ledge

COASTALREEF



SANIBEL CoastalReef



PEARL WHITE CoastalReef

COUNTRY RUBBLE[™]

LIMESTONE



ALDERIDGE Country Rubble



BERKSHIRE Country Rubble



BRIDGEPORT Limestone



MILLSTREAM Country Rubble



RIVER GORGE Country Rubble



NEW HAVEN Limestone

CASTLE STONE

Shadow Rock



EASTRIDGE Castle Stone



CRESCENT PEAK Shadow Rock



WILLOW Shadow Rock



SPRINGFIELD Castle Stone




IRONWOOD Shadow Rock

32



Bridgeport Limestone with an overgrout technique





Amber Falls Weather Edge with a dry-stack grout technique

Granite



COLUMBIA Granite

Ledge Quartz^m



GRANDVIEW Ledge Quartz



NORTH PEAK Ledge Quartz



MACKINAC Granite

Weather $Edge^{M}$



AMBER FALLS Weather Edge



DEERFIELD Weather Edge

$B \texttt{LUFFSTONE}^{^{\scriptscriptstyle \mathsf{M}}}$



OLIVE GROVE Bluffstone



WOODLANDS Bluffstone





SUPERIOR River Rock







Custom Blend Coastal Ledge with a dry-stack grout technique

WESTERN PROFILES

Think of the American West and what comes to mind: buildings made of stone that almost blend in with the landscape; sprawling ranch style homes on the windswept prairie plains; Spanish colonial architecture with breezeways that welcome the elements; even adobe, the classic Southwestern brick made from earth and straw.

Eldorado Stone's Western Regional Profiles include, among others, Rustic Ledge, Quarrystone, Coarsed Stone, River Rock and Country Rubble. Each admires the shapes, textures and color palettes of the stone types found in the region. In addition, Eldorado Stone[®] now offers one of the most versatile and revered materials in the history of architecture: adobe. For those interested in capturing the essence of the indigenous architecture of the southwestern United States, Eldorado Adobe[®] is an excellent choice.

Respecting the regional distinctions that help us develop and refine appropriate regional profiles is what makes Eldorado Stone the manufacturer of The Most Believable Architectural Stone Veneer in the World.[™]

Coastal Ledge™

COARSED STONE™



LA JOLLA Coastal Ledge



SANTA CRUZ Coastal Ledge



SANTA BARBARA Coarsed Stone



SANTA BARBARA Coastal Ledge

COASTALREEF



SANIBEL CoastalReef



PEARL WHITE CoastalReef

RUSTIC LEDGE®



PINETOP Rustic Ledge



PRAIRIE Rustic Ledge

QUARRYSTONE



JACKSON VALLEY Quarrystone

STACKED STONE

COBBLESTONE



SLATE GRAY Stacked Stone



TOMBSTONE Cobblestone



NEWPORT Cobblestone



COAL CANYON Cobblestone

MOUNTAIN LEDGE



OAKRIDGE Mountain Ledge



BUCKSKIN Mountain Ledge



APPALACHIAN Limestone



AUSTIN CREAM Limestone



LIMESTONE


MONTEREY Limestone



RINCON Limestone



Coal Canyon Cobblestone with a standard grout technique



Buckskin Mountain Ledge with a dry-stack grout technique



SANDSTONE

RIVER ROCK



SANTA BARBARA Sandstone



AMERICAN BLEND River Rock



SONOMA River Rock



SIERRA River Rock



YOSEMITE River Rock

Country Rubble[™]



ENGLISH Country Rubble



CHATEAU Country Rubble



BORDEAUX Country Rubble

WEATHER EDGETM



WESTERN WISCONSIN Weather Edge



NAPA VALLEY Weather Edge



Western Wisconsin Weather Edge with a dry-stack grout technique

CREEK COBBLE°



AMERICAN BLEND Creek Cobble



SIERRA Creek Cobble



YOSEMITE Creek Cobble



ELDORADO ADOBE®

From ancient dwellings to Southwestern pueblos, religious congregations and assemblies, adobe has provided character and warmth for centuries. And now, Eldorado conveys that same endearing ardor for your home.

Three warm, subtle color palettes comprise the adobe product line. Whether it's installed as a monumental façade or a simple retaining wall, Eldorado Adobe is the perfect complement that projects timeless Southwestern charm.

Solano CaminoAdobe with an overgrout technique.



SOLANO CaminoAdobe

CAPISTRANOADOBE



BAUTISTA CapistranoAdobe



CARMELO CapistranoAdobe

Eldorado Adobe[®] Accents







Solano CaminoAdobe with an overgrout technique





Willamette Broken Top with a standard grout technique

NORTHWESTERN PROFILES

In general, the geology of the Pacific Northwest is characterized by darker tones; darker than that of the western United States. Consequently, many Northwestern regional profiles from Eldorado Stone reflect this darker color palette. From the dark gray-browns of the tailored, chisel-cut Broken Top to the mix of sienna brown and ashen gray ledgelike stone of Mountain Ledge, each Northwestern regional profile is distinct.

Many Pacific Northwest structures were also built with an abundance of stone. Eldorado's Northwestern Regional Profiles — which includes, among others, Weather Edge, Shadow Rock, Cobblestone and Stacked Stone honors the architecture by producing stone types respective of the region.

Eldorado Stone. The Most Believable Architectural Stone Veneer in the World."

BROKEN TOP



K-WEST Broken Top

MOUNTAIN LEDGE PANELS



CHINA Mountain Ledge Panels



COPPER Mountain Ledge Panels



WILLAMETTE Broken Top



WARM SPRINGS Mountain Ledge Panels

RIVER ROCK

Weather Edge"

Quartz



NORTHWEST River Rock



NORTHWESTERN WISCONSIN Weather Edge



CASCADE Quartz



MOUNTAIN BLEND River Rock



Monarch



NORTHWEST FLINTSTONE Monarch

Shadow Rock



CASCADE Shadow Rock

STACKED STONE



CHINA MOUNTAIN Stacked Stone



OLYMPIC Stacked Stone

COBBLESTONE



BROWN Cobblestone

GRAY Cobblestone



LIMESTONE



SACRAMENTO Limestone

VINTAGE MANOR^T



LONDON Vintage Manor



YORKSHIRE Vintage Manor



46

Eldorado Profile Sizes

STONE	HEIGHT	LENGTH	THICKNESS	PAGES
ASHLAR				14
BLUFFSTONE [™]			1.375" – 3.5"	5, 35
BROKEN TOP	1.5" – 10.25"		1.25" –3.125"	
CASTLE STONE		5" – 17"	1.5" – 2"	32
CLIFFSTONE®	1.25" –6"			16
COARSED STONE™	11.75"		1.5"	37
COASTAL LEDGE™			1" – 2.75"	37
COASTALREEF [™]			1.25"	31, 37
COBBLESTONE			1.875" – 2.75"	38, 46
COUNTRY RUBBLE [™]				16, 32, 40
CREEK COBBLE®				
CYPRESS RIDGE™	1.25" – 18"		1" – 3.5"	
FIELDLEDGE®	1.5" – 15"		1.25" – 1.5"	9
GRANITE				
HILLSTONE				
LEDGE QUARTZ™				
LIMESTONE	2.25" – 8"		1" – 2.5"	13, 32, 38, 46
MONARCH			1.375" – 2.875"	
MOUNTAIN LEDGE				
MOUNTAIN LEDGE PANELS				
QUARRYSTONE®				
QUARTZ		6" – 22.25"		45
RIVER ROCK	1.5" – 15"			14, 35, 40, 45
ROUGHCUT [™]				
RUSTIC LEDGE®				
SANDSTONE				
SHADOW ROCK				
STACKED STONE				
TOP ROCK				
VINTAGE MANOR [™]				
WEATHER EDGE [™]	1.25" – 8"			35, 40, 45
BRICK				
MODENABRICK®				18
ROMABRICK®	1.5" – 2"		1.125" – 1.25 <u>"</u>	19
TUNDRABRICK®				19
VIABRICK®	1.25" – 1.75"	7" – 7.25"		
ADOBE				
CAMINO ADOBE™			1.375" – 1.5"	42
CAPISTRANO ADOBE TM			1.25"	42

* These are nominal ranges. Actual sizes may vary slightly.

PHOTOGRAPHER CREDITS

Courtesy of Coastal Living Magazine	20		
Costea Photography	17		
Eric Figge Photography, Inc.	04		
Jeremy Hess Photography	08 (top) and 34		
John Bare Photography	08 (bottom), 11 (top), 12, 22, 39 (bottom) and 41		
Linna Photographics	39 (top) and 44		
Owen McGoldrick Photography	03 and 18		
Reimers & Hollar Photographers	21, 36, 42 and 43		
Roharik Photographic	33		
Whitney Cox, Photographer	30	PRINTE	



PRINTED ON 30% POST-CONSUMER WASTE FIBER AND 50% TOTAL RECYCLED FIBER USING ELEMENTAL CHLORINE-FREE PULP IN AN ACID-FREE AND CHLORINE-FREE MANUFACTURING CONDITION TO MEET AND EXCEED ARCHIVAL STANDARDS.



WWW.ELDORADOSTONE.COM 800.925.1491

Because Eldorado Stone replicates natural stone, variations should, and can be expected. Even though colors in this brochure are as close to the actual stone as possible, photographic and printing techniques — and actual viewing conditions — can alter perception of color.

If you would like more information on prices, availability of stone, the name of your local distributor, or answers to any questions not covered in this brochure, please contact us. We would be happy to assist you with your stone building plans. Detailed installation instructions, specifications, technical information and test data is available upon request.